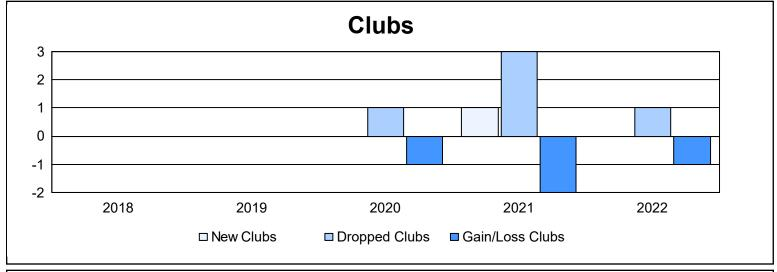
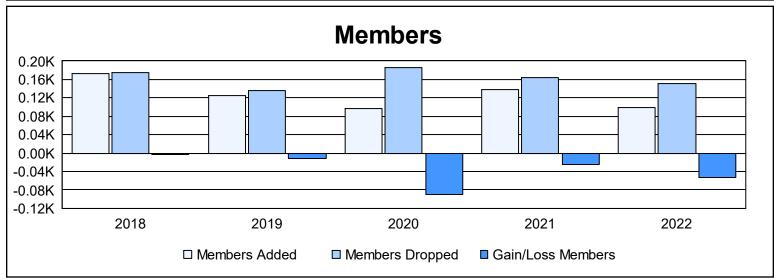
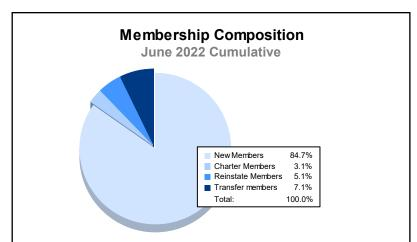
District A 15

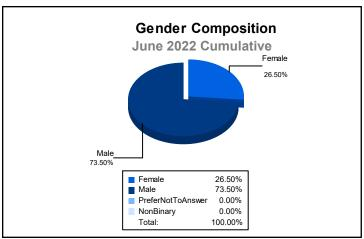
As of June 2022 Cumulative

Year	New Clubs	Dropped Clubs	Gain/ Loss Clubs	New Members	Charter Members	Reinstate Members	Transfer Members	Total Member Added	Total Members Dropped	Gain/ Loss Members
2017-2018	0	0	0	150	3	9	10	172	176	-4
2018-2019	0	0	0	102	2	11	9	124	136	-12
2019-2020	0	1	-1	72	5	7	13	97	186	-89
2020-2021	1	3	-2	97	29	4	8	138	163	-25
2021-2022	0	1	-1	83	3	5	7	98	152	-54
Average	0	1	-1	101	8	7	9	126	163	-37









MBR0065 Page 2 of 2 6/8/2023 7:56:40AM